

This Kit Includes:



1 collection tube

1. Read all instructions thoroughly

2. Do not drink alcohol on the day

3. Collection tubes may contain

FROM THE COLLECTION

TUBES IF PRESENT.

a liquid preservative. **DO NOT**

EMPTY LIQUID PRESERVATIVE

before collecting your

specimens.

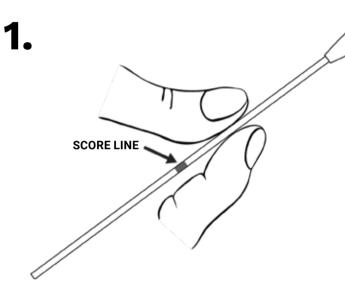
of collection.



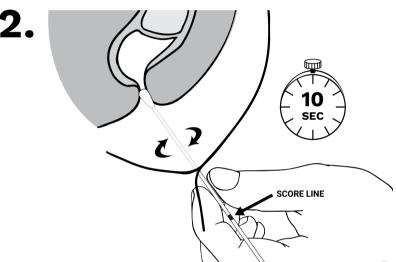


6.

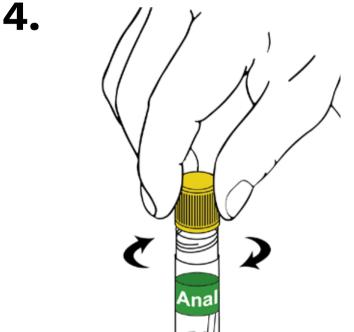
READ FIRST



Hold the swab between the faint score line (if present) and the cotton-tipped portion of the swab.




Insert the swab 3 - 5 cm $(1 - 2^{"})$ into the anal canal. Gently turn the swab for 5 - 10seconds to collect any potential organisms.

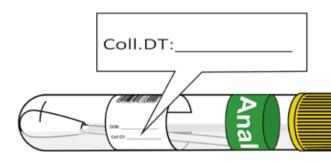


Place lid onto the collection tube and ensure it is closed evenly and tightly.

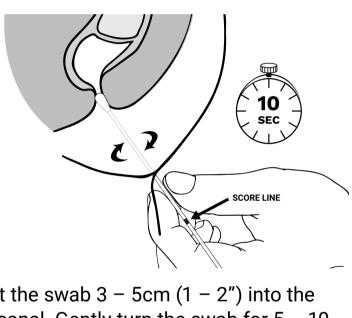
5.



Write your date of birth in MM/DD/YYYY format onto the tube in the designated area (DOB).



Write the specimen collection date (today's date) in MM/DD/YYYY format onto the tube in the designated area (Coll. Date).



Anal Swab Collection Kit

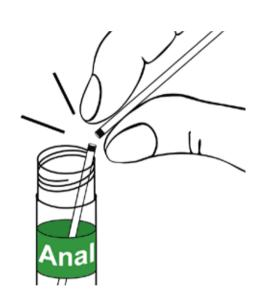


1 specimen bag (with absorbent pad)

3.

7.

TO PREVENT REJECTED SPECIMENS, PLEASE READ ALL INSTRUCTIONS BEFORE BEGINNING COLLECTION



Carefully withdraw the swab and place into the collection tube marked with a GREEN "ANAL" LABEL. Break the swab by bending against the collection tube.





Place specimen into the empty biohazard bag with the absorbent pad and ensure the seal is closed completely.